

## **TABLE OF CONTENTS**

| SHAREHOLDER INFORMATION | 1  |
|-------------------------|----|
| ABOUT TRINITI DINAMIK   | 2  |
| MILESTONE               | 3  |
| CORPORATE STRUCTURE     | 4  |
| PROJECTS                | 6  |
| FINANCIAL PERFORMANCES  | 18 |
| CORPORATE STRATEGY      | 19 |



## SHAREHOLDER INFORMATION

### **Share Information**

Listing Date : 10 June 2021

Nominal : Rp 100 / share

IPO Price : Rp 200 / share

IPO Share : 648.83 M

## Shareholder Composition (As of August 31, 2024)

- PT Agung Perkasa Investindo 4,000,000,000 shares, 52.83%
- PT Perintis Triniti Properti Tbk 1,097,261,584 shares, 14.49%
- PT Panca Agung Gemilang 430,299,956 shares, 5.68%
- **Public** 2,043,546,320 shares, 27.00%

Total: 7,571,107,860 shares

As of September 13, 2024







## ABOUT TRINITI DINAMIK

**PT Triniti Dinamik Tbk** is a real estate and property developer company in Indonesia. Since the establishment in 2014, two major projects are Springwood Residence with 1,400 units and The Smith that consists of Office, SOHO, and Residential with 652 units. After successfully building two High Rise Building projects, the Company is currently developing landed houses that are integrated with the area, namely the District East project located in East Karawang with a land area of around 26 Ha.

One of the strengths of Triniti Dinamik is the fast speed selling capability. Springwood Residence was able to be sold out in less than 6 (six) months. As for The Smith's sales, until the end of 2023 has reached 85%. PT Triniti Dinamik Tbk is part of PT Perintis Triniti Properti Tbk who also developed Projects in Alam Sutera including: Brooklyn, Yukata Suites, and Collins Boulevard, with the total project value amounted to nearly US\$1 billion.

The Company is supported by professional Management who is able to provide high quality premium and high-class project. With the certification of ISO 9001, proper quality system and corporate good governance have been implemented strictly. Therefore, the majority of customers remain satisfied with what has been delivered by the Company through its projects.

#### VISION

To be one of the best property developers in Indonesia.

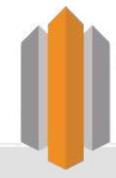
#### MISSION

- Maximize customers' satisfaction.
- Boost company's values (tangible and intangible assets).
- Create synergy within all departments to gain highest productivity.
- Continuously improve human resources by recruiting, training, developing and maintaining qualified professionals.
- Bring positive impacts to society.





## MILESTONE



#### TRINITI DINAMIK

2013

PT Triniti Dinamik didirikan pada tanggal 13 Desember 2013.

PT Triniti Dinamik was established on December 13, 2013.



#### 2014

Persiapan pembangunan proyek pertama Perseroan, **Springwood Residence**.

Preparation for the construction of the Company's first project, **Springwood Residence.** 



#### 2021

Pencatatan saham dengan kode TRUE dan perdagangan perdana saham di Bursa Efek Indonesia.

Listing of shares under the ticker code **TRUE** and initial public offering on the **Indonesia Stock Exchange**.

2016

Persiapan pembangunan proyek

kedua Perseroan, The Smith.

Preparation for the construction of

the Company's second project,

The Smith.



#### 2020

Penyelesaian pembangunan dan serah terima unit **The Smith.** 

Completion and handover of **The Smith** units.



#### 2017

Penyelesaian pembangunan dan serah terima proyek **Springwood Residence.** 

Completion and handover of the Springwood Residence project.



#### 2023

Pergantian Management Direktur Utama terjadi pada tahun 2023. Pergantian ini dilakukan seiring dengan memulai ekspansi Landed House melalui Proyek District East seluas 26 hektar yang berlokasi di Karawang Timur.

The management change of the President Director occurred in 2023. This change was made in line with the initiation of the expansion into Landed House through the 26-hectare District East project which located in East Karawang



#### 2024

**Grand Opening** Marketing Gallery District East.

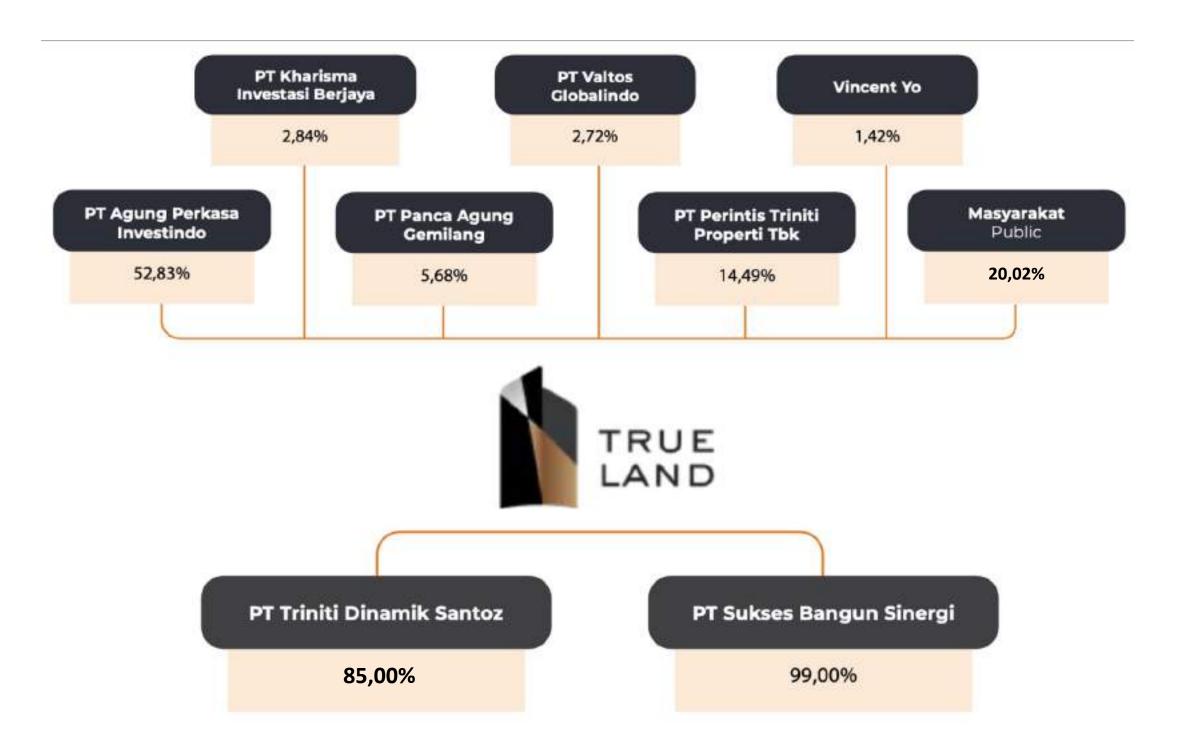
**Grand Opening** of the District East Marketing Gallery.





## CORPORATE STRUCTURE

As of September 30, 2024







## **BUSINESS AREA MAP**



5






## COMPLETED PROJECTS

## SPRINGWOOD RESIDENCE

**Springwood Residence** is an apartment built in Tangerang City. Springwood Apartments provide premium quality apartment housing at affordable prices. This apartment has a very strategic location with easy access to the Tangerang and Alam Sutera Toll Gate and is strategically located close to the malls and education centers.

Access to **Springwood Residence** only takes about 2 minutes to reach the Tangerang Serpong toll gate exit. In addition, Springwood residence also has a location close to the Alam Sutera area as the city center which has various facilities and is very close to the Binus University which is about 1.3 km from Springwood Residence.

| Project              | : Springwood Residence            |
|----------------------|-----------------------------------|
| Location             | : Jl. MH Thamrin, South Tangerang |
| Concept              | : Apartment                       |
| Unit                 | : 1400 Unit                       |
| Area                 | : 6.500 m2                        |
| Completed            | : 2019                            |
| <b>Project Value</b> | : Rp 900 Billion                  |







## THE SMITH

**The Smith** is a mixed-use building that consists of apartments, offices, and the concept of residential offices, namely SOHO (small office home office) in Alam Sutera. SOHO is a new type of unit offered by the Company, where buyers can use SOHO units for residences, offices and warehouses. In order to support the concept of 3.0 Home & Start up Company offered by The Smith project, The Smith has 3 basic concepts, namely Professional, Status, and Community which can support apartment owners, offices, and SOHO.

| Project              | : The Smith                         |
|----------------------|-------------------------------------|
| Location             | : Jl. Jalur Sutera Timur, Tangerang |
| Concept              | : Apartment                         |
| Unit                 | : 652 Unit                          |
| Area                 | : 4.000 m2                          |
| Completed            | : 2021                              |
| <b>Project Value</b> | : Rp 1 Trillion                     |







# ONGOING PROJECTS





## DISTRICT EAST

**AT KARAWANG** 

**BUSINESS CENTER | LAKE VIEW RESIDENCES** FOOD PROMENADE | HOTEL | CLUB HOUSE





Inspired by Singapore's iconic architecture, **District East** is the Company's mixed use project (Business Center, Lake View Residences, Food Promenade, Hotel, Club House) which has a harmonious blend of luxurious residential and commercial areas with a lake view in front of it, providing an increasingly comfortable atmosphere.





### CONVENIENT **ACCESS**

Steps away to Villagio Mall Summarecon

7 minutes to Universitas Pelita Bangsa

10 minutes to Transmart

12 minutes to Hermina Hospital

20 minutes to Al Azhar Galuh Mas School Karawang

20 minutes to Resinda Park Mall

25 minutes to Wonderland Adventure Waterpark

#### Accessibilities:

7 minutes from Exit Toll Karawang Timur

15 minutes from Stasiun Karawang

50 minutes from Halim Perdana Kusuma Airport















## THE EASTWOOD

GREEN NEIGHBORHOOD AT DISTRICT EAST



**Eastwood Cluster** is a remarkable residential area designed to provide a harmonious living experience with nature. This exclusive neighborhood is built with a strong emphasis on green living, with 70% of the total area dedicated to open green spaces. The abundance of lush greenery creates an oasis-like atmosphere, making it a haven for those who seek tranquillity and a connection with nature.





One of the defining features **of Eastwood Cluster** is its proximity to a pristine lake. The serene waters of the lake reflect the beauty of the surrounding trees, offering a picturesque view from many of the homes. Residents can enjoy peaceful walks along the lakeside, breathing in the fresh air and listening to the gentle sounds of nature. The lake also serves as a natural cooling system, providing a refreshing breeze throughout the area, especially in the warmer months.





## **EASTWOOD**

1 HOUSING IN CLUSTER EASTWOOD



2 MAIN GATE CLUSTER EASTWOOD







## **CURRENT SITUATION IN DISTRICT EAST**



**Triniti Land** and **AlfaLand** is proud to announce the grand opening of **the District East Marketing Gallery**, part of the integrated development located in East Karawang. This event marks a significant milestone in the strategic collaboration between Alfaland Group and Triniti Land, aimed at transforming a 26-hectare land into a modern residential and commercial destination.





## FINANCIAL PERFORMANCE

| PROFIT AND LOSS (in millions rupiah)                                   | 2019      | 2020      | 2021      | 2022      | 2023     | 1H 2023         | 1H 2024  |
|--|-----------|-----------|-----------|-----------|----------|-----------------|----------|
| Sales and Revenues   | 227.040   | 201.114   | 372.941   | 210.537   | 95.125   | 17.972          | 23.440   |
| Cost of Sales and Direct Cost  | (157.584) | (137.313) | (289.115) | (170.168) | (77.018) | (16.003)        | (19.706) |
| Gross Profits  | 69.456    | 63.801    | 83.826    | 40.369    | 18.108   | 1.969           | 3.734    |
| Operating Profit   | 33.019    | 23.899    | 32.605    | (17.250)  | (19.442) | (6.782)         | (5.296)  |
| Net Profit (Loss) For The Year   | 33.002    | 23.891    | 32.599    | (17.331)  | (20.233) | (6.791)         | (5.417)  |
| Total Comprehensive Income (Loss) Attributable to Owners of the Parent | 31.865    | 24.960    | 33.157    | (18.249)  | (19.889) | (5.534)         | (5.328)  |
| BALANCE SHEET (in millions rupiah)                                     | 2019      | 2020      | 2021      | 2022      | 2023     | 1H 2023         | 1H 2024  |
| Assets   |           |           |           |           |          |                 |          |
| Current Assets   | 776.105   | 866.833   | 686.782   | 577.507   | 542.278  | 583.040         | 545.097  |
| Non-Current Assets   | 140.795   | 108.068   | 225.898   | 226.960   | 238.130  | 226.714         | 237.765  |
| Total Assets   | 916.899   | 974.901   | 912.679   | 804.467   | 780.407  | 809.754         | 782.862  |
| Liabilities and Equity   |           |           |           |           |          | I               |          |
| Current Liabilities  | 546.099   | 476.105   | 305.474   | 221.816   | 220.364  | <b>1</b> 86.627 | 236.087  |
| Non-Current Liabilities  | 332.245   | 324.349   | 251.604   | 245.368   | 242.673  | 291.396         | 234.723  |
| Total Liabilities  | 878.344   | 800.454   | 557.078   | 467.185   | 463.037  | 478.023         | 470.810  |
| Equity   | 38.556    | 174.447   | 355.601   | 337.282   | 317.370  | 331.731         | 312.052  |
| Total Liabilities and Equity   | 916.899   | 974.901   | 912.679   | 804.467   | 780.407  | 809.754         | 782.862  |
| RATIO  | 2019      | 2020      | 2021      | 2022      | 2023     | 1H 2023         | 1H 2024  |
| Current Ratio (x)  | 1,42      | 1,82      | 2,25      | 2,60      | 2,46     | 3,12            | 2,31     |
| Total Liabilities to Total Equity (x)                                  | 22,78     | 4,59      | 1,57      | 1,39      | 1,46     | 1,44            | 1,51     |
| Total Liabilities to Total Equity (x)*                                 | 8,86      | 2,47      | 1,12      | 1,01      | 0,95     | 1,01            | 0,97     |
| Net Profit to Total Assets (%)   | 3,60%     | 2,45%     | 3,57%     | -2,15%    | -2,59%   | -0,84%          | -0,69%   |
| Net Profit to Total Equity (%)   | 86%       | 14%       | 9%        | -5%       | -6%      | -2%             | -2%      |

<sup>\*</sup> Liabilities (Interest-bearing Debt) to Equity



## CORPORATE STRATEGY

#### 1. Strengthening Capital Foundation and Driving Sustainable Growth

The Company is committed to strengthening its capital foundation through diversification of financing sources as well as developing strategic projects in the property sector, with the main focus on the development of landed houses and commercial areas. This move aims to support sustainable business growth and strengthen the company's position in the property market.

#### 2. Land Bank Addition through Strategic Partnerships

The Company will adopt a strategy of adding land bank and new projects through partnerships with landowners. This strategy is designed to support sustainable business expansion and ensure the availability of strategic land for the development of future projects.

#### 3. Improved Governance, Risk Management, and Receivables Management

The Company will optimize the effectiveness of governance and risk management, with a focus on better receivables management. Thus, it is expected that the company's cash flow will be healthier and optimized, supporting a more efficient and sustainable operational cycle.

#### 4. Measured Management Transformation and Corporate Restructuring

The Company will carry out management transformation and restructuring in a measured, directed, and structured manner in various aspects of the business. Through a sustainable transformation and restructuring strategy, the company is expected to be able to increase business resilience, competitiveness, and competitive and comparative advantages, in order to maintain business continuity in the long term.







Head Office: Brooklyn Premium Office

Jl. Sutera Boulevard Kav 22-26 Alam Sutera

Tangerang Selatan Indonesia 15320

Phone Number: 021 29201133/081 223668899

corsec@trinitidinamik.com

#### DISCLAIMER:

These presentation materials have been prepared by Triniti Land, solely for the use at this presentation.

You must keep the contents of this presentation strictly con dential. This presentation material is highly con dential, is being presented solely for your Information and may not be copied, reproduced or redistributed to any other person in any manner.

No representations or warranties, express or implied, are made as to, and no reliance should be placed on, the accuracy, fairness or completeness of the information presentation. Neither the company nor the Advisors nor any of their o liates, advisers or representatives accepts any responsibility whatsoever for any loss or damage arising from any information presented or contained in this presentation is current as of the date here of or the date indicated herein with respect to such information and is subject to change without notice and its accuracy is not guaranteed. Neither the Advisors nor any of their a liates, advisers or representatives make any undertaking to update any such information subsequent to the dote hereof. This presentation should not be construed as legal, tax, investment or other advice.